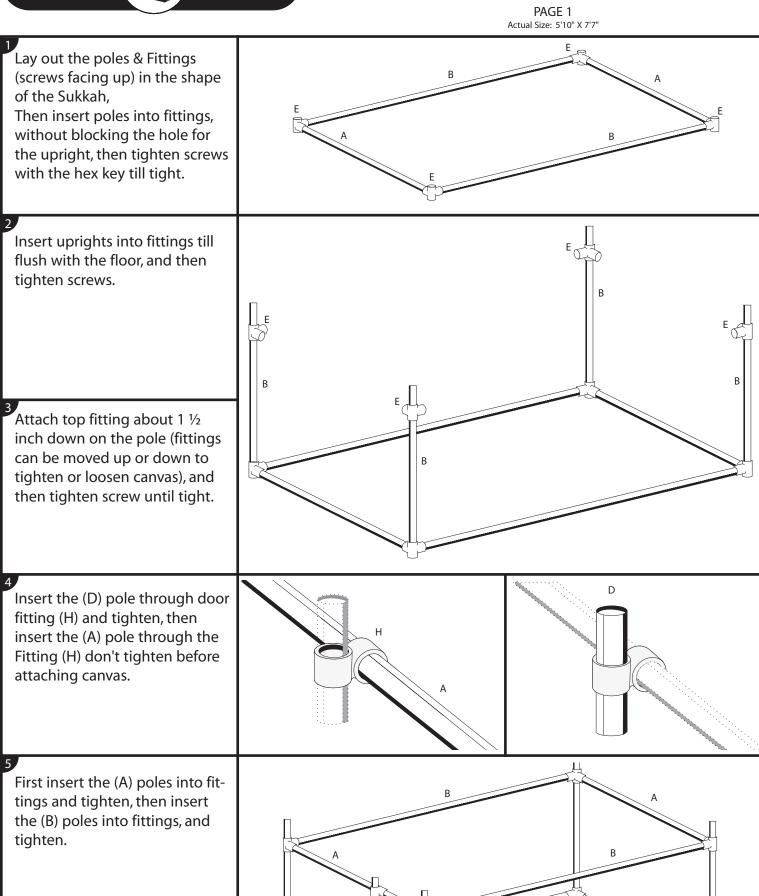


6'x8' CANVAS INSTRUCTIONS

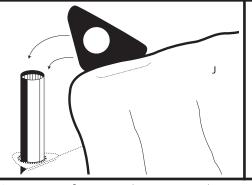


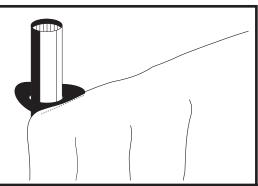


6'x8' CANVAS INSTRUCTIONS

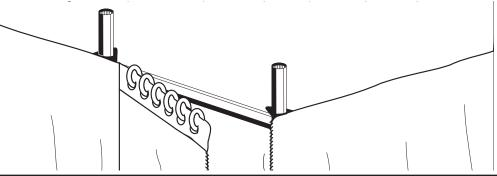
PAGE 2

Unroll the canvas. On the top section (Lighter) there are gold grommets. Start with the corner of the canvas with the zipper, place the grommet over the pole, and push down till the fitting. Going counter clockwise towards the back wall of the Sukkah.

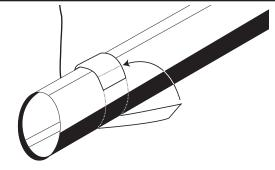




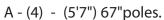
Continue round the Sukkah till reaching the door. Adjust the door fitting (H) to the correct position for the door and tighten, then place last grommet over pole. Attach the door hooks over pole then attach the hooks to the canvas through the small grommets then close the hooks.



Attach Velcro to top & bottom poles of Sukkah.



Note: Halacha requires that 2 pieces of wood be placed on top of Sukkah below the schach.



B - (8) - (7'4") 88"poles.

D - (1) - 6 Inch pole for door opening.

E - (8) - Corner fittings.

H - (1) - Cross fitting for door opening.

I - (1) - Hex key.

J - (1) - Canvas.

